



RSC Race Weekend - Pannoniaring 2021

RSC Race Weekend - Pannonia-ring 2021

Sorted on Laps

Histo Cup K / STW / PC

www.pannonia-ring.com 4,740 km

RESULT - Rennen 1

2021. 07. 10. 14:10



Race (10 Laps) started at 14:46:37

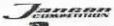
Pos	No.	Name	Nat.	Car	Laps	Total Tm	Diff	Gap	Best Tm
1	134	Hans FÜRTBAUER	AUT	Ford GT40	10	21:25.231			2:05.176
2	*114	Urs METZGER	SUI	Barracuda S Plymouth	10	21:47.151	21.920	21.920	2:09.610
3	50	David BECVAR	CZE	Jaguar XJS	10	21:49.695	24.464	2.544	2:09.647
4	193	Bernhard SCHMIDBAUER	GER	Opel Kadett GT/E C-Coupe 16	10	22:14.909	49.678	25.214	2:11.425
5	51	Jaroslav REJKA	CZE	Jaguar XJS	10	22:16.463	51.232	1.554	2:12.122
6	224	Marcus KALKERT	GER	BMW 325i	10	22:17.025	51.794	0.562	2:11.887
7	124	Thomas HERTERICH	GER	BMW E30 325i	10	22:30.226	1:04.995	13.201	2:13.695
8	35	Franz WETZLMAIER	AUT	BMW 535i	10	22:40.766	1:15.535	10.540	2:11.354
9	628	Erich-JG. BARTOSCHKA	AUT	Porsche 944 Turbo GT2	10	23:05.947	1:40.716	25.181	2:16.100
10	32	Nico UNTEREGGER	AUT	Chevrolet Corvette C4	10	23:13.085	1:47.854	7.138	2:16.677
11	630	Alexander MENHOFER	AUT	Porsche 911 Carrera RSR	10	23:19.812	1:54.581	6.727	2:17.560
12	650	Peter HOLLERER	AUT	Porsche 924 Carrera GTS	10	23:22.442	1:57.211	2.630	2:17.82
13	667	Thomas BRDITSCHKA	AUT	Porsche 944 S2	10	23:43.635	2:18.404	21.193	2:18.877
14	10	Marcus LIPP	AUT	Alfa Romeo Alfetta GT 1.8	10	23:58.566	2:33.335	14.931	2:19.85
15	682	Gerhard BRUCKMÜLLER	AUT	Porsche 924	9	21:31.186	1 Lap	1 Lap	2:21.61
16	1	Thomas KAISER	AUT	British Leyland Mini Cooper S	9	21:40.879	1 Lap	9.693	2:22.367
17	34	Reinhold JUNGWIRTH	AUT	Porsche RSR 3.0	9	21:56.530	1 Lap	15.651	2:23.01
18	38	Christian BERNARD	AUT	BMW 700 RS	9	23:57.415	1 Lap	2:00.885	2:34.90
19	643	Philipp KÖNIG	AUT	Porsche 924S	8	21:40.878	2 Laps	1 Lap	2:16.83
20	8	Gerhard MÜHLPARZER	AUT	STEYR PUCH 650TR	8	22:58.617	2 Laps	1:17.739	2:47.22
lot cla	ssified	(75% = 8 Laps)							
	123	Andreas ECKHART	AUT	Ford Capri RS	7	16:29.446	3 Laps	1 Lap	2:16.58
	645	Toni ZISSER	AUT	Porsche 944 Turbo	1	2:31.976	9 Laps	6 Laps	2:30.66
	7	Bernhard DEUTSCH	AUT	STEYR PUCH 650TR		5.766	10 Laps	1 Lap	
DNS	11	Markus MAIR	AUT	Alfa Romeo 1750 GT Am			DNS		
DNS	4	Christian SCHALLENBERG	AUT	BMW 2002ti			DNS		
DNS	37	Günter SCHMIDT	AUT	Porsche 911 SC			DNS		
DNS	43	Dominic MAKOLM	AUT	Ford Escort RS 2.0			DNS		
DNS	116	Roger BOLLIGER	SUI	Pontiac Trans AM			DNS		

Text

Margin of Victory	Avg. Speed	Best Lap Tm	Best Speed	Best Lap by
21.920	132,770	2:05.176	136,320	134 - Hans FÜRTBAUER

Chief of Timing & Scoring: Balázs FERENCZI

Race Director: Harald LEHNER





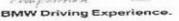




















RSC Race Weekend - Pannoniaring 2021

RSC Race Weekend - Pannonia-ring 2021

Histo Cup K / STW / PC

Race (10 Laps) started at 13:39:54

RESULT - Rennen 2

www.pannonia-ring.com 4,740 km

2021. 07. 11. 13:35



Pos	No.	Name	Nat.	Car	Laps	Total Tm	Diff	Gap	Best Ym
1	134	Rico FÜRTBAUER	AUT	Ford GT40	10	21:35.039	Dill	Сар	2:02.881
2	114	Urs METZGER	SUI	Barracuda S Plymouth	10	21:54.455	19.416	19,416	2:02.881
3	628	Nicolaus BARTOSCHKA	AUT	Porsche 944 Turbo GTZ	10	22:13.520	38.481	19.065	2:10.655
4	50	David BECVAR	CZE	Jaguar XJS	10	22:25.823	50.784	12.303	
5	193	Bernhard SCHMIDBAUER	GER	Opel Kadett GT/E C-Coupe 16-1	10	22:34.373	59.334	8.550	2:11.111 2:12.699
б	124	Thomas HERTERICH	GER	BMW E30 325i	10	22:36.724	1:01.685	2.351	2:12.699
7	35	Franz WETZLMAIER	AUT	BMW 535i	10	22:51.747	1:16.708	15.023	2:13.133
8	32	Nico UNTEREGGER	AUT	Chevrolet Corvette C4	10	23:06.838	1:31.799		
9	10	Marcus LIPP	AUT	Alfa Romoo Alfetta GT 1.8	10	23:09.948		15.091	2:15.545
10	650	Peter HOLLERER	AUT	Porsche 924 Carrera GTS	10	23:30.791	1:34.909	3.110	2:16.310
11	682	Gerhard BRUCKMÜLLER	AUT	Porsche 924	10		1:55.752	20.843	2:17.029
12	224	Bianca KALKERT	GER	BMW 325i	10	23:35.533	2:00.494	4.742	2:19.092
13	1	Thomas KAISER	AUT	British Leyland Mini Cooper S		23:40.610	2:05.571	5.077	2:15.695
14	643	Philipp KÖNIG	AUT	Porsche 924S	9	21:44.528	I Lap	1 Lap	2:22.795
15	34	Reinhold JUNGWIRTH	AUT	Porsche RSR 3.0	9	21:54.606	1 Lap	10.078	2:22.270
16	38	Christian BERNARD	AUT	BMW 700 RS	9	22:09.121	1 Lap	14.515	2:23.227
17	8	Gerhard MÜHLPARZER	AUT	STEYR PUCH 650TR		21:36.105	2 Laps	1 Lap	2:37.081
			1101	STERN OCH USUIK	8	23:20.260	2 Laps	1:44.155	2:48.494
Not clas	sified ((75% = 8 Laps)							
DNF	51	Jaroslav REJKA	CZE	Jaguar XJS	- 4	15:35.079	200	F47.5	WEST STORY
DNF	123	Andreas ECKHART	AUT	Ford Capri RS	4	7,500,735,127	DNF	1 Lap	2:08.901
DNS	667	Ronald BRDITSCHKA	AUT	Porsche 944 S2		16:29.720	DNF	54.641	2:16.520
DNS	7	Bernhard DEUTSCH	AUT	STEYR PUCH 650TR			DNS		
DNS	11	Markus MAIR	AUT	Year Comment of the C			DNS		
DNS	37	Günter SCHMIDT	1871	Alfa Romeo 1750 GT Am			DNS		
DNS	43	Dominic MAKOLM	AUT	Porsche 911 SC			DNS		
DNS	116		AUT	Ford Escort RS 2.0			DNS		
570505756		Roger BOLLIGER	SUI	Pontiac Trans AM			DNS		
DNS	630	Alexander MENHOFER	AUT	Porsche 911 Carrera RSR			DNS		
DNS	645	Toni ZISSER	AUT	Porsche 944 Turbo			DNS		

Text

Margin of Victory

Avg. Speed

Best Lap Tm

Best Speed

Best Lap by

19.416

131,764

2:02.881

138,866

134 - Rico FÜRTBAUER

Chief of Timing & Scoring: Balázs FERENCZI

Race Director: Harald LEHNER

RAVEDOL

-WHankook

AUR 14.



G GARANTA

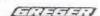
















RSC Race Weekend - Pannoniaring 2021

RSC Race Weekend - Pannonia-ring 2021

Sorted on Laps

Young Timer und TCO

RESULT - Rennen 1

www.pannonia-ring.com 4,740 km

2021. 07. 10. 13:00



Race (10 Laps) started at 13:09:14

Pos	No.	Name	Nat.	Car	Laps	Total Tm	Diff	Gap	Best Tm
1	505	Siegfried KUZDAS	AUT	BMW Alpina B6GT3	10	19:43.866			1:56.342
2	547	Christian SCHAEFER	GER	KTM X-Bow R	10	19:59.513	15.647	15.647	1:57.47
3	898	Grip MAX	AUT	KTM X-Bow 1	10	20:06.132	22.266	6.619	1:58.19
4	861	Daniel DREXEL	AUT	KTM X-Bow R	10	20:12.212	28.346	6.080	1:56.40
5	457	Dominic TIROCH	AUT	Dodge Challenger T/A	10	20:43.856	59.990	31.644	1:58.45
6	569	Otmar HACKER	AUT	KTM X-Bow	10	21:10.216	1:26.350	26.360	2:01.57
7	344	Gerhard FLENREISS	AUT	Porsche 996 GT3 Cup	10	21:22.206	1:38.340	11.990	2:04.95
8	241	Andreas REHWALD	GER	BMW M3 E36 3.0	10	21:26.253	1:42.387	4.047	2:05.29
9	436	Mario HUBER	AUT	Seat Leon TCR	10	21:29.003	1:45.137	2.750	2:05.42
10	228	Manuel REITBERGER	AUT	Ford Focus ST 170 DTC	10	21:29.663	1:45.797	0.660	2:06.39
11	506	Manuel MEISINGER	GER	Seat Leon Supercopa MKII	10	21:38.892	1:55.026	9.229	2:08.19
12	215	Norbert GREGER	AUT	BMW E36 GTR	10	21:52.622	2:08,756	13.730	2:04.53
13	537	Emiljano PETER	AUT	Porsche 997 Gruppe N	9	19:59.323	1 Lap	1 Lap	2:10.53
14	459	Günther ALTH	AUT	Porsche 997 GT3 Cup	9	20:03.492	1 Lap	4.169	2:10.24
15	569*	Harald SCHMID	AUT	Porsche Boxster	9	20:05.087	1 Lap	1.595	2:10.87
16	737	Helmut NEISSER	AUT	Mazda MX 5	9	21:08.438	1 Lap	1:03.351	2:17.32
17	326	Wolfgang BAUER	GER	Renault Clio Cup	9	21:20.284	1 Lap	11.846	2:19.49
18	279	Heinz FINSTER	AUT	Ford Escort RS 2.0	9	21:25.481	1 Lap	5.197	2:20.12
19	437	Reini SAMPL	AUT	Seat Ibiza	9	21:28.841	1 Lap	3.360	2:20.33
20	479	Leonhard GAPPMAYER	AUT	Abarth Assetto Corse	9	21:36.661	1 Lap	7.820	2:20.62
21	385	Peter NEMSILA	SVK	Mazda MX-5 Cup	9	21:48.448	1 Lap	11.787	2:22.92
22	393	Michael RAUSCH	AUT	VW Lupo GTI	9	21:54.714	1 Lap	6.266	2:23.76
23	304	Jan FILIP	CZE	Mazda MX-5	9	21:58.867	1 Lap	4.153	2:23.21
24	311	Pavol JAJCAY	SVK	Mazda MX-5 Cup	9	22:02.263	1 Lap	3.396	2:23.95
25	814	Gustav ENGLJAEHRINGER	AUT	Porsche 991 GT3 Cup	8	17:16.626	2 Laps	1 Lap	1:57.43
26	307	Drahomir OSVALD	SVK	Mazda MX-5 Cup	8	19:43.218	2 Laps	2:26.592	2:24.76
27	301	Adrienn SZEGFÜ	HUN	BMW 318 TI Compact	8	20:25.251	2 Laps	42.033	2:28.91
lot cla	ssified	(75% = 8 Laps)							100,000,000
	232	Markus WEEGE	AUT	BMW E46 GTR	7	13:55.754	3 Laps	1 Lap	1:57.51
	398	Vlastimil PAVLIK	CZE	Ferrari 430GT3	1	2:15.049	9 Laps	6 Laps	2:10.90
DNS	200	Arpad VISZOKAY	HUN	BMW 320			DNS		
DNS	295	Miroslav SVEC	CZE	BMW M3 E36			DNS		
DNS	379	Heinz FINSTER	AUT	Ford Focus RS			DNS		
DNS	302	György MAKAI	HUN	Seat Leon 1.8T 4x4			DNS		
DNS	244	Markus LANDLINGER	AUT	BMW E36 M3 3.2 Gruppe N			DNS		
DNS	290	Thomas WEBERHOFER	AUT	Opel Omega V8 Star			DNS		
DNS	819	Denis LIEBL	AUT	KTM X-Bow R			DNS		

Text

#861 Track limit - 30sec penalty #457 Track limit - 40sec penalty

#569 Overtake under yellow flag - 30 sec penalty #215 Overtake under yellow flag - 30 sec penalty

Margin of Victory	Avg. Speed	Best Lap Tm	Best Speed	Best Lap by
15.647	144,138	1:56.342	146,671	505 - Siegfried KUZDAS

Chief of Timing & Scoring: Balázs FERENCZI

Orbits

COMPANION







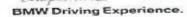




Race Director: Harald LEHNER













HSTORUP



RSC Race Weekend - Pannoniaring 2021

RSC Race Weekend - Pannonia-ring 2021

Sorted on Laps

Young Timer und TCO

RESULT - Rennen 2

www.pannonia-ring.com 4,740 km

2021. 07. 11. 13:00

	aga :			
	F76			-
970		BERN	No.	

Race (10 Laps) started at 13:05:43

	Pos	No.	Name	Nat.	Car	Laps	Total Tm	0.00		
	1	861	Daniel DREXEL	AUT	KTM X-Bow R	10	19:41.095	Diff	Gap	Best Tm
	2	547	Christian SCHAEFER	GER	KTM X-Bow R	10	19:41.425	0.330	0.220	1:54.906
	3	232	Markus WEEGE	AUT	BMW E46 GTR	10	20:02.304	21.209	0.330	1:56.135
	4	457	Dominic TIROCH	AUT	Dodge Challenger T/A	10	20:06.705	25.610	20.879	1:57.856
9.1	5	898	Grip MAX	AUT	KTM X-Bow 1	10	20:07.038	25.943	4.401	1:59.088
	6	803	Clemens DREXEL	AUT	KTM X-Bow	10	20:35.245	54.150	0.333	1:58.115
	7	860	Denis LIEBL	AUT	KTM X-Bow	10	21:10.436	1:29.341	28.207	2:00.745
	8	234	Philipp MATTERSDORFER	AUT	BMW E46 M3	10	21:12.600	1:31.505	35.191	2:01.692
	9	344	Gerhard FLENREISS	AUT	Porsche 996 GT3 Cup	10	21:13.569	1:32.474	2.164 0.969	2:04.793
- 3	10	215	Norbert GREGER	AUT	BMW E36 GTR	10	21:27.962	1:46.867		2:04.595
	11	241	Andreas REHWALD	GER	BMW M3 E36 3.0	10	21:36.368	1:55.273	14.393	2:06.136
	12	436	Mario HUBER	AUT	Scat Leon TCR	10	21:39.141	1:58.046	8.406	2:05.677
- 3	13	537	Emiljano PETER	AUT	Porsche 997 Gruppe N	9	20:05.662		2.773	2:06.908
3	14	200	Arpad VISZOKAY	HUN	BMW 320	ý	20:07.039	1 Lap	1 Lap	2:10.674
	15	459	Günther ALTH	AUT	Porsche 997 GT3 Cup	9	20:16.785	1 Lap	1.377	2:07.883
	16	569*	Harald SCHMID	AUT	Porsche Boxster	9	20:17.150	1 Lap	9.746	2:12.841
- 9	17	398	Vlastimil PAVLIK	CZE	Ferrari 430GT3	9		1 Lap	0.365	2:13.215
- 3	18	737	Helmut NEISSER	AUT	Mazda MX 5	9	20:54.762	1 Lap	37.612	2:09.228
1 3	19	385	Peter NEMSILA	SVK	Mazda MX-5 Cup	9	21:42.187	1 Lap	47.425	2:20.933
	20	311	Pavol JAJCAY	SVK	Mazda MX-5 Cup	9	21:53.546	1 Lap	11.359	2:22.976
- 9	21	304	Jan FILIP	CZE	Mazda MX-5		22:00.732	1 Lap	7.186	2:23.630
	22	393	Michael RAUSCH	AUT	VW Lupo GTI	9	22:01.259	1 Lap	0.527	2:23.609
	23	437	Reini SAMPL	AUT		8	19:47.813	2 Laps	I Lap	2:24.991
	24	301	Adrienn SZEGFÜ	HUN	Seat Ibiza	8	19:49.596	2 Laps	1.783	2:24.675
- 19	25	307	Drahomir OSVALD	SVK	BMW 318 TI Compact	8	19:49.948	2 Laps	0.352	2:24.425
- 0	26	379	Michael FINSTER	AUT	Mazda MX-5 Cup	8	19:51.724	2 Laps	1.776	2:25.140
	27	326	Wolfgang BAUER	GER	Ford Escort RS 2.0	8	20:30.073	2 Laps	38.349	2:22.925
		2000		OCK	Renault Clio Cup	8	20:54.740	2 Laps	24.667	2:16.941
Not	class	sified (75% = 8 Laps)		40					
		479	Leonhard GAPPMAYER	AUT	Abarth Assetto Corse	7	10.47.404	2.0	22/0	Mary III
DN	VF.	228	Manuel REITBERGER	AUT	Ford Focus ST 170 DTC	5	19:41.424	3 Laps	1 Lap	2:24.126
DI	√F	505	Siegfried KUZDAS	AUT	BMW Alpina B6GT3		14:33.048	DNF	2 Laps	2:07.500
DN	VF.	814	Gustav ENGLJAEHRINGER	AUT		4	8:44.495	DNF	1 Lap	1:53.942
DN		244	Markus LANDLINGER	AUT	Porsche 991 GT3 Cup		18.830	DNF	4 Laps	
DN	1000	290	Thomas WEBERHOFER		BMW E36 M3 3.2 Gruppe N			DNS		
D١	100	295	Miroslav SVEC	AUT	Opel Omega V8 Star			DNS		
DN	9.70%	302		CZE	BMW M3 E36			DNS		
DN		379	György MAKAI	HUN	Seat Leon 1.8T 4x4			DNS		
D١		569	Heinz FINSTER	AUT	Ford Focus RS			DNS		
DIN	.5	203	Otmar HACKER	AUT	KTM X-Bow			DNS		

Text

#860 - Overtaking under yellow flag - 30 sec penalty

Margin of Victory

Avg. Speed

Best Lap Tm

Best Speed

Best Lap by

0.330

144,476

1:53.942

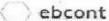
149,760

505 - Siegfried KUZDAS

Chief of Timing & Scoring: Balázs FERENCZI

Race Director: Harald LEHNER

Фнапкоок






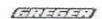
















RSC Race Weekend - Pannoniaring 2021

RSC Race Weekend - Pannonia-ring 2021

Sorted on Laps

Formel Historic

RESULT - Rennen 1

www.pannonia-ring.com 4,740 km

2021, 07, 10, 15:20

Race (10 Laps) started at 15:51:01

Pos	No.	Name	Nat.	Car	Laps	Total Tm	Diff	Gap	Best Tm
1	81	Stefan EISINGER-SEWALD	AUT	PRC Opel	10	19:50.795	1,0,000		1:57.797
2	63	Walter VORREITER	AUT	Rait RT 31	10	19:55.834	5.039	5.039	1:57.614
3	25	Daniel HORNUNG	GER	Ralt RT 3	10	20:12.614	21.819	16.780	1:58.265
4	15	Roman PÖLLINGER	AUT	Reynard F387	10	20:23.654	32.859	11.040	2:00.330
5	37	Dieter SCHWARZ	AUT	Formel Opel Lotus Opel Lotus	10	20:23.966	33.171	0.312	1:58.928
6	64	Georg PANZENBÖCK	AUT	PRC Sport	10	20:27.814	37.019	3.848	2:00.522
7	76	Otto FLUM	AUT	Reynard Formel 3	10	20:55.897	1:05.102	28.083	2:00.096
8	85	Georg BÖHRINGER	AUT	PRC Opel	10	21:08.669	1:17.874	12.772	2:04.030
9	65	Karl NEUMAYER	AUT	Dallara F388	10	21:11.382	1:20.587	2.713	2:00.862
10	31	Helmut SCHEUCH	AUT	Opel Lotus	10	21:31.341	1:40.546	19.959	2:06.138
11	9	Christian WINDISCHBERGER	AUT	Tatuus Formel Renault	10	21:34.197	1:43.402	2.856	2:06.709
12	44	Andreas STADLER	AUT	Jade Sports 2000	9	20:08.058	1 Lap	1 Lap	2:12.146
13	56	Christian FRENSLICH	AUT	Van Diemen RF86	9	20:55.898	1 Lap	47.840	2:15.494
14	86	Christian KLETZER	AUT	PRC Opel	9	21:07.477	1 Lap	11.579	2:14.147
15	7	Günter LEDL	AUT	Dallara Abarth F396	9	21:24.251	1 Lap	16.774	2:18.721
16	41	Evita STADLER	AUT	Renault Ermolli	9	21:54.090	1 Lap	29.839	2:20.327
17	220	Robert WASCHAK	AUT	Austro Vau FV	9	22:03.928	1 Lap	9.838	2:24.686
18	49	Markus DEUTSCH	AUT	Lola T 492	8	20:26.649	2 Laps	1 Lap	2:05.367
ot clas	sified	(75% = 8 Laps)							
ONS	51	Peter HINDERER	GER	Lotus 51 A/C			DNS		
ONS	64	Michael THEURITZBACHER	AUT	Opel Lotus Opel Lotus			DNS		
ONS	68	Gerhard LEHNINGER	AUT	Opel Lotus Formel Historic			DNS		
ONS	74	Norbert FRITZ	AUT	Ford Reynard SF87			DNS		

Text

#65 - Overtaking under yellow flag - 30 sec penalty

Margin of Victory	Avg. Speed	Best Lap Tm	Best Speed	Best Lap by
5.039	143,299	1:57.614	145,085	63 - Walter VORREITER

Chief of Timing & Scoring: Balázs FERENCZI

Race Director: Harald LEHNER

RAVENOL





















RSC Race Weekend - Pannoniaring 2021

RSC Race Weekend - Pannonia-ring 2021

Sorted on Laps

Formel Historic

RESULT - Rennen 2

www.pannonia-ring.com 4,740 km

2021. 07. 11. 14:45



Race (10 Laps) started at 14:59:23

Pos	No.	Name	Nat.	Car	Laps	Total Tm	Diff	Gap	Best Tm
1	81	Stefan EISINGER-SEWALD	AUT	PRC Opel	10	19:44.935	-		1:56.975
2	63	Walter VORREITER	AUT	Ralt RT 31	10	19:51.097	6.162	6.162	1:57.554
3	25	Daniel HORNUNG	GER	Ralt RT 3	10	20:00.396	15.461	9.299	1:58.243
4	15	Roman PÖLLINGER	AUT	Reynard F387	10	20:16.734	31.799	16.338	1:59.950
5	76	Otto FLUM	AUT	Reynard Formel 3	10	20:17.164	32.229	0.430	1:59.616
6	37	Dieter SCHWARZ	AUT	Formel Opel Lotus Opel Lotus	10	20:33.379	48.444	16.215	2:01.166
7	65	Karl NEUMAYER	AUT	Dallara F388	10	20:37.437	52,502	4.058	2:01.763
8	31	Helmut SCHEUCH	AUT	Opel Lotus	10	21:16.481	1:31.546	39.044	2:05.087
9	9	Christian WINDISCHBERGER	AUT	Tatuus Formel Renault	10	21:17.097	1:32.162	0.616	2:04.479
10	49	Markus DEUTSCH	AUT	Lola T 492	10	21:25.062	1:40.127	7.965	2:04.312
11	7	Günter LEDL	AUT	Dallara Abarth F396	9	20:33.358	1 Lap	1 Lap	2:14.514
12	44	Norbert RASCHHOFER	AUT	Jade Sports 2000	9	20:41.724	1 Lap	8.366	2:14.194
13	56	Christian FRENSLICH	AUT	Van Diemen RF86	9	20:45.897	1 Lap	4.173	2:14.891
14	41	Evita STADLER	AUT	Renault Ermolli	9	21:16.480	1 Lap	30.583	2:16.856
15	220	Robert WASCHAK	AUT	Austro Vau FV	9	22:02.624	1 Lap	46.144	2:25.179
lot clas	sified ((75% = 8 Laps)							
DNS	*64	Michael THEURITZBACHER	AUT	Opel Lotus Opel Lotus			DNS		
DNS	51	Peter HINDERER	GER	Lotus 51 A/C			DNS		
DNS	64	Georg PANZENBÖCK	AUT	PRC Sport			DNS		
DNS	68	Gerhard LEHNINGER	AUT	Opel Lotus Formel Historic			DNS		
DNS	74	Norbert FRITZ	AUT	Ford Reynard SF87			DNS		
DNS	85	Georg BÖHRINGER	AUT	PRC Opel			DNS		
DNS	86	Christian KLETZER	AUT	PRC Opel			DNS		

Text


Margin of Victory	Avg. Speed	Best Lap Tm	Best Speed	Best Lap by
6.162	144,008	1:56.975	145,877	81 - Stefan EISINGER-SEWALD

Chief of Timing & Scoring: Balázs FERENCZI

Race Director: Harald LEHNER



₩Hankook





















RSC Race Weekend - Pannoniaring 2021

RSC Race Weekend - Pannonia-ring 2021

Sorted on Laps

Formel Young

www.pannonia-ring.com 4,740 km

RESULT - Rennen1

2021. 07. 10. 14:45

Race (10 Laps) started at 15:20:10

Pos	No.	Name	Nat.	Car	Laps	Total Tm	Diff	Gap	Best Tm
1	123	Benjamin DAM	AUT	Tatuus F-Renault 2.0	10	18:15.920			1:48.724
2	105	Alexander GEIER	AUT	Renault 2.0	10	18:30.391	14.471	14.471	1:48.924
3	14	Philipp THIEL	AUT	Dallara F396	10	18:49.529	33.609	19.138	1:50.870
4	114	Hannes-XL GSELL	AUT	Renault 2.0-13	10	18:53.827	37.907	4.298	1:51.802
5	130	Ruben KUN	HUN	Tatuus FR 2.0	10	18:53.977	38.057	0.150	1:51.834
6	112	Alexander TALKANITSA	AUT	Renault 2.0-13	10	18:56.639	40.719	2.662	1:51.186
7	56	Patrik STERN	HUN	Formula Renault 2.0	10	18:57.100	41.180	0.461	1:52.262
8	102	Lukas NIEDERTSCHEIDER	AUT	Tatuus Formel Renault 2.0	10	18:58.372	42.452	1.272	1:52.037
9	122	Norbert GROER	AUT	Renault Formel 2.0	10	19:20.128	1:04.208	21.756	1:54.302
10	108	Leopold MATOUSCHEK	AUT	Formel Renault 2,0 RF20	10	19:51.599	1:35.679	31.471	1:55.794
11	133	Michael GROBE-ASCHHOFF	GER	Tatuus Formel Renault 2.0	10	19:53.045	1:37.125	1.446	1:56.722
12	101	Norbert LENZENWEGER	AUT	Tatuus Renault 2	10	20:09.571	1:53.651	16.526	1:58.546
13	98	Tobias KEINDL	AUT	Dallara Formel 3	9	19:03.935	1 Lap	1 Lap	2:04.116
14	175	Alexander FRITZ	AUT	Tatuus Formel Renault 2.0	3	6:39.858	7 Laps	6 Laps	2:00.992

Text

Margin of Victory	Avg. Speed	Best Lap Tm	Best Speed	Best Lap by
14.471	155,705	1:48.724	156,948	123 - Benjamin DAM

Chief of Timing & Scoring: Balázs FERENCZI

Orbits

Service Contract

Race Director: Harald LEHNER













BMW Premium Selection. (BOSCH BMW Driving Experience.







RSC Race Weekend - Pannoniaring 2021

RSC Race Weekend - Pannonia-ring 2021

Sorted on Laps

Formel Young

www.pannonia-ring.com 4,740 km

RESULT - Rennen 2

2021. 07. 11. 11:30

Race (10 Laps) started at 11:48:17

Pos	No.	Name	Nat.	Car	Laps	Total Tm	Diff	Gap	Best Tm
1	123	Benjamin DAM	AUT	Tatuus F-Renault 2.0	10	18:22.537			1:47.936
2	130	Ruben KUN	HUN	Tatuus FR 2.0	10	18:42.121	19.584	19.584	1:50.075
3	114	Hannes-XL GSELL	AUT	Renault 2.0-13	10	18:45.287	22.750	3.166	1:50.325
4	112	Alexander TALKANITSA	AUT	Renault 2.0-13	10	18:45.325	22.788	0.038	1:50.125
5	105	Alexander GEIER	AUT	Renault 2.0	10	18:51.154	28.617	5.829	1:48.795
6	14	Philipp THIEL	AUT	Dallara F396	10	18:53.756	31.219	2.602	1:51.402
7	56	Patrik STERN	HUN	Formula Renault 2.0	10	19:04.185	41.648	10.429	1:51.756
8	175	Alexander FRITZ	AUT	Tatuus Formel Renault 2.0	10	19:26.177	1:03.640	21.992	1:54.478
9	122	Norbert GROER	AUT	Renault Formel 2.0	10	19:41.774	1:19.237	15.597	1:54.540
10	108	Leopold MATOUSCHEK	AUT	Formel Renault 2,0 RF20	10	19:45.072	1:22.535	3.298	1:54.867
11	133	Michael GROßE-ASCHHOFF	GER	Tatuus Formel Renault 2.0	10	19:46.047	1:23.510	0.975	1:54.761
12	101	Norbert LENZENWEGER	AUT	Tatuus Renault 2	10	20:20.661	1:58.124	34.614	1:59.484
13	102	Martin NIEDERTSCHEIDER	AUT	Tatuus Formel Renault 2.0	9	18:49.106	1 Lap	1 Lap	2:02.168
14	98	Tobias KEINDL	AUT	Dallara Formel 3	8	17:38.958	2 Laps	1 Lap	2:06.328

Text

#56 - Track Limit after black/white flag - 10 sec penalty

Margin of Victory	Avg. Speed	Best Lap Tm	Best Speed	Best Lap by
19.584	154,770	1:47.936	158,094	123 - Benjamin DAM

Chief of Timing & Scoring: Balázs FERENCZI

Race Director: Harald LEHNER























RSC Race Weekend - Pannoniaring 2021

RSC Race Weekend - Pannonia-ring 2021

Sorted on Laps

BMW 325 Challange/ MINI

www.pannonia-ring.com 4,740 km

RESULT - Rennen 1

2021. 07. 10. 13:35

Race (10 Laps) started at 13:43:15

Pos	No.	Name	Nat.	Car	Laps	Total Tm	Diff	Gap	Best Tm
1	150	Tobias WEICHENBERGER	AUT	BMW 325i Challenge	10	22:33.239			2:08.193
2	273	Patrick WEISS	AUT	BMW 325i Challenge	10	22:33.421	0.182	0.182	2:09.006
3	120	Herbert KARRER	AUT	BMW 325i Challenge	10	22:36.932	3.693	3.511	2:08.965
4	100	Herbert LEITNER	AUT	BMW 325i Challenge	10	22:45.399	12.160	8.467	2:10.809
5	108	Leopold UNGER	AUT	BMW 325i Challenge	10	22:47.798	14.559	2.399	2:11.128
6	272	Gerhard WEISS	AUT	BMW 325i E 30	10	22:53.447	20.208	5.649	2:11.841
7	112	Lando GRAF VON WEDEL	GER	BMW 325i Challenge	10	22:54.182	20.943	0.735	2:08.085
8	101	Tobias FISCHER	AUT	BMW 325i Challenge	10	22:54.233	20.994	0.051	2:10.821
9	106	Leon UNGER	AUT	BMW 325i Challenge	10	22:55.699	22.460	1.466	2:10.975
10	114	Christian GRAF VON WEDEL	GER	BMW 325i Challenge	10	22:57.377	24.138	1.678	2:11.693
11	888	Peter HINDERER	GER	Mini Cooper JCW Challenge	10	22:58.211	24.972	0.834	2:11.923
12	452	Matthias RAINER-PRANTER	AUT	Mini Cooper JCW Challenge	10	22:59.122	25.883	0.911	2:12.432
13	190	Fuhrmann-jun. STEFAN	AUT	BMW 325i	10	23:05.294	32.055	6.172	2:13.178
14	270	Lukas BRAUNSTEIN	AUT	BMW 325i	10	23:06.519	33.280	1.225	2:11.913
15	110	Rupert WEISSENLEHNER	AUT	BMW 325i	10	23:07.535	34.296	1.016	2:11.748
16	130	Alfred PIESINGER	AUT	BMW 325i	10	23:28.529	55.290	20.994	2:15.630
17	269	Daniel BRAUNSTEIN	AUT	BMW 325i Challenge	10	24:29.660	1:56.421	1:01.131	2:23.962
18	115	Alexis GRAF VON WEDEL	GER	BMW 325i Challenge	9	20:42.001	1 Lap	1 Lap	2:11.230
t clas	ssified	(75% = 8 Laps)							
NF	199	Stefan RAUSCHER	AUT	BMW 325i Challenge	4	8:53.966	DNF	5 Laps	2:11.235
NF	271	Walter BRAUNSTEIN	AUT	BMW 325i E 30	4	9:09.533	DNF	15.567	2:13.475

Text

Margin of Victory	Avg. Speed	Best Lap Tm	Best Speed	Best Lap by
0.182	126,097	2:08.085	133,224	112 - Lando GRAF VON WEDEL

Chief of Timing & Scoring: Balázs FERENCZI

2000000000

Race Director: Harald LEHNER



















BMW Premium Selection. (BOSCH BMW Driving Experience. FISC





RSC Race Weekend - Pannoniaring 2021

RSC Race Weekend - Pannonia-ring 2021

www.pannonia-ring.com 4,740 km

Sorted on Laps

RESULT - Rennen 2

BMW 325 Challange/ MINI

2021. 07. 11. 14:10

			THE R
100			
18	7	200	
TEE .	\neg		_

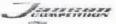
Race (10 Laps) started at 14:20:58

2 1 3 10 4 10	112 115	Lando GRAF VON WEDEL	GER				Diff	Gap	Best Tm
3 10 4 10			GCK	BMW 325i Challenge	10	23:53.004			2:08.176
4 1		Alexis GRAF VON WEDEL	GER	BMW 325i Challenge	10	24:00.466	7.462	7.462	2:09.904
	106	Leon UNGER	AUT	BMW 325i Challenge	10	24:00.999	7.995	0.533	2:09.866
100	100	Herbert LEITNER	AUT	BMW 325i Challenge	10	24:09.750	16.746	8.751	2:10.427
5 10	101	Tobias FISCHER	AUT	BMW 325i Challenge	10	24:14.953	21.949	5.203	2:10.805
6 4	152	Matthias RAINER-PRANTER	AUT	Mini Cooper JCW Challenge	10	24:17.892	24.888	2,939	2:11.812
7 8	388	Peter HINDERER	GER	Mini Cooper JCW Challenge	10	24:21.941	28,937	4.049	2:11.370
8 1	108	Leopold UNGER	AUT	BMW 32Si Challenge	10	24:26.534	33.530	4.593	2:12.835
9 2	272	Gerhard WEISS	AUT	BMW 325i E 30	10	24:41.945	48,941	15.411	2:14.079
10 2	270	Lukas BRAUNSTEIN	AUT	BMW 325i	10	24:56.318	1:03.314	14.373	2:12.640
11 1	199	Stefan RAUSCHER	AUT	BMW 325i Challenge	8	20:18.906	2 Laps	2 Laps	2:10.934
Not classifi	fied (75% = 8 Laps)							
	273	Patrick WEISS	AUT	BMW 325i Challenge	5	13:09.169	DNF	3 Laps	2:10.141
DNF 2	269	Daniel BRAUNSTEIN	AUT	BMW 325i Challenge		8,992	DNF	5 Laps	
DNF 1	130	Alfred PIESINGER	AUT	BMW 325i		8.993	DNF	0.001	

Text

Margin of Victory	Avg. Speed	Best Lap Tm	Best Speed	Best Lap by
7.462	119,079	2:08.176	133,129	112 - Lando GRAF VON WEDEL

Chief of Timing & Scoring: Balazs FERENC Race Director: Harald LEHNER





















HISTO QUE



RSC Race Weekend - Pannoniaring 2021

RSC Race Weekend - Pannonia-ring 2021

Sorted on Laps

Ravenol 1 H Race

Rennen

www.pannonia-ring.com 4,740 km

2021. 07. 10. 16:00



Race (1:00:00 Time) started at 16:28:39

Pos		8	Car	Laps	Total Tm	Diff	Gap	Best Tm
1	821	CCS1	KTM X-Bow	30	1:01:55.564			1:55.35!
2	866	Baron Motorsport Team	Ferrari 488	30	1:02:07.013	11.449	11.449	1:56.308
3	820	CCS3	KTM X-Bow	30	1:02:07.524	11.960	0.511	1:56.21!
4	861	razoon 1 - more than racing	KTM X-Bow	30	1:02:19.664	24.100	12.140	1:57.092
5	849	Trencar	KTM X-Bow	30	1:02:36.517	40.953	16.853	1:56.809
6	825	Koglbauer Motorsport Team	Porsche 991 GT3 Cup	30	1:02:59.275	1:03.711	22.758	1:57.800
7	867	Roberto Grip	KTM X-Bow	30	1:03:16.767	1:21.203	17.492	1:58.180
8	855	CCS4	KTM X-Bow GTX	30	1:04:07.510	2:11.946	50.743	1:56.862
9	860	razoon 2 - more than racing	KTM X-Bow	29	1:02:28.713	1 Lap	1 Lap	1:58.919
10	814	Go Pinkie Go	Porsche GT3 Cup	29	1:02:39.159	1 Lap	10.446	1:59.22
11	Х	Duller Motorsport		29	1:03:37.117	1 Lap	57.958	2:01.791
12	878	Wimberger	Porsche Cayman GT4	28	1:03:03.084	2 Laps	1 Lap	2:05.045
13	344	Team Medicare	Porsche GT3 Cup	28	1:03:25.766	2 Laps	22.682	2:06.778
14	818	CCS2	KTM X-Bow	28	1:03:25.967	2 Laps	0.201	2:05.37!
15	272	Weiss / Weiss	BMW 325i	27	1:02:45.816	3 Laps	1 Lap	2:09.738
16	506	Meisinger Motorsport	Seat Leon Super copa	27	1:03:18.017	3 Laps	32.201	2:08.407
17	124	Tom's Car Service	BMW E30 325i	26	1:02:04.437	4 Laps	1 Lap	2:13.297
ONF	270	Braunstein	BMW 325i	23	54:59.585	DNF	3 Laps	2:11.591
ONF	537	TKS	Porsche 997	16	39:09.430	DNF	7 Laps	2:10.023
ONF	804	MS Racing Team 2	Porsche 991 GT3 Cup	13	25:39.750	DNF	3 Laps	1:57.250
ONF	114	Gotcha Racing	BMW 325 Challenge	13	28:42.243	DNF	3:02.493	2:10.83:
ONF	437	Reis.AT	Seat Ibiza	10	25:11.537	DNF	3 Laps	2:27.751
ot clas	sified							
SNC	802	MS Racing Team 1	Porsche 991 GT3 Cup			DNS		
ONS	150	TCCA	BMW E30			DNS		

#855 Track Limit - 30 sec penalty

Margin	of V	fictory
11 449	+:	1

Avg. Speed

Best Lap Tm

Best Speed

Best Lap by

137,777

1:55.355

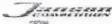
147,926

WHANKOOK

821 - Holger BAUMGARTNER

Chief of Timing & Scoring; Balázs FERENCZI

Orbits



Race Director: Harald LEHNER





















	PANNONIARING		WERTUNG	1			
No.	Name	Class	Lap	Lap time	Diff	Diff sum	Points
	Herbert Margreiter/Konnie Aistleitner	_	1	03:00,986			
2		CT-2	2	03:01,419	00:00,43	00:01,14	114
			3	03:01,231	00:00,24	00.01,14	114
			4	03:00,522	00:00,46		
			_				
			1	03:01,221			
17	Mihal Pavlik/Monika Di Leonardo	CT-2	2	03:01,157	00:00,06	00:01,67	167
	·		3	03:01,255		,	
			4	03:02,794	00:01,57		
	T		1 4	02.47.040			
			1	03:17,918			
118	Friedrich Jauch/Gregor Neulinger	CT-2	2	03:17,773		00:01,47	297*
			3	03:18,851 03:18,306			
			4	03.16,300	00:00,39		
			1	02:48,989			
			2	02:48,612	00:00,38		
34	Werner Riedler/Stefan Riedler	CT-2	3	02:49,369		00:03,62	362
			4	02:51,847	00:02,86		
	<u> </u>	1		02.31,047	00.02,00		
			1	02:37,560			
			2	02:32,105	00:05,45		1000
4	Friedrich Rauter/Monika Rauter	CT-2	3	02:35,304		00:11,06	1000
			4	02:34,210			
<u> </u>			1	02.0 .,220		<u> </u>	
			1	02:44,334			
4.50	2		2	02:47,911	00:03,58		
168	Reinhold Huber/Egon Mlinerit	CT-2	3	02:48,910		00:17,70	1000
			4	02:53,885			
		•	•				
			1	02:56,672			
51	Nikolaus Horvath	CT-1	2	02:56,976	00:00,30	00:00,80	230*
31	INIKOIAUS ITOI VALIT	C1-1	3	02:57,146	00:00,47	00.00,80	230
			4	02:56,689	00:00,02		
			1	03:06,953			
144	Brigitte Jaitner	CT-1	2	03:05,288		00:05,37	537
	5.18.000	0.2	3	03:05,838		00.00,07	007
			4	03:04,367	00:02,59		
		1	<u> </u>	100		1	
			1	02:40,190			
136	Peter Jaitner	CT-1	2	02:39,050		00:02,38	238
			3	02:39,602	00:00,59		
			4	02:39,535	00:00,66		
			4	02.42.044			
			1	02:43,944	00.01.33		
122	Michael Pirbaumer	CT-1	2	02:45,162 02:47,900		00:06,04	604
			3 4				
			4	02:43,079	00:00,87		
			1	02:50,873			
			2	02:30,873	00:03,27		639
178	Martin Schiedauf	CT-1	3	02:47,599		00:06,39	
			4	02:50,494			
			•	52.50, 154	20.00,00		

1 02:32,298

1 1			2	02:29,930	00:02,37		
247	Fred Huemer	CT-1	3	02:28,979		00:08,53	853
			4	02:29,458			
			-	02.23,430	00.02,04		
			1	02:54,395			
			2	02:50,862			
99	Philipp Hauer	CT-1	3	02:53,200		00:10,49	1000
			4	02:48,632	00:05,76		
				02.10,002	00.00,70		
			1	02:46,623			
			2	02:43,511			1000
38	Martin Tischler	CT-1	3	02:41,706		00:13,28	
			4	02:41,370			
ļ				,- ,-	, ,		
	Günter Nebel	CT-1	1	02:36,633		00:25,73	1000
			2	02:26,932			
69			3	02:26,376			
			4	02:30,856			
<u> </u>							
			1	02:47,202			
20	Charles Führen	CT 4	2	02:36,946	00:10,26	00.20.00	1000
30	Stephan Führer	CT-1	3	02:38,369		00:29,09	1000
			4	02:37,197	00:10,00		
			1	03:15,217			1000
40	Szabolcs Kovacs	CT-1	2	03:16,986	00:01,77	- 00.36 07	
40			3	03:19,150	00:03,93		
			4	03:45,538	00:30,32		





	PANNONIARING		WERTUNG	2			
No.	Name	Class	Lap	Lap time	Diff	Diff sum	Points
			1	03:00,006		00:00,60	60
2	Hankant Managaitan //Zanadia Aistlaitaan	CT 2	2	02:59,850	00:00,16		
	Herbert Margreiter/Konnie Aistleitner	CT-2	3	02:59,593	00:00,41		
			4	03:00,039	00:00,03		
L.							
	Mihal Pavlik/Monika Di Leonardo		1	03:00,130		00:01,08	108
			2	02:59,685	00:00,44		
17		CT-2	3	02:59,596			
			4	03:00,230			
			1 7	03.00,230	00.00,10		
	Werner Frank/Martina Schärf		1	03:06,536			279
			2	03:06,022	00:00,51		
90		CT-2	3	03:06,873	00:00,34	00:02,79	
			4				
			4	03:08,470	00:01,93		
	T		1 .	02.40.205			
			1	03:18,385			
118	Friedrich Jauch/Gregor Neulinger	CT-2	2	03:17,743	00:00,64	00:01,67	317*
			3	03:18,627	00:00,24	,	
			4	03:17,602	00:00,78		
			1	02:34,605			
4	Friedrich Pautor/Monika Pautor	CT-2	2	02:33,971	00:00,63	00:03,47	347
4	Friedrich Rauter/Monika Rauter	C1-2	3	02:34,745	00:00,14	00.03,47	
			4	02:37,302	00:02,70		
	•	-	•				
			1	02:41,413			485
	Reinhold Huber/Egon Mlinerit		2	02:44,630	00:03,22		
168		CT-2	3	02:41,219		00:04,85	
			4	02:42,850	00:01,44		
			<u> </u>	02.12,030	00.01,11		
			1	02:57,156			
	Werner Riedler/Stefan Riedler	CT-2	2	02:59,209	00:02,05	00:07,25	725
34			3		-		
			4	02:59,150 03:00,356			
	l .		4	03.00,330	00:03,20		
	1	1	1 .	02 20 704			
	Gerhard Braunegger	CT-1	1	03:39,781		00:01,06	106
184			2	03:39,844	00:00,06		
			3	03:38,947	00:00,83		
			4	03:39,620	00:00,16		
			1				
	Nikolaus Horvath	CT-1	1	03:02,995		- 00:00,57	207*
51			2	03:03,226			
31			3	03:03,048	00:00,05		
			4	03:03,278	00:00,28		
	Brigitte Jaitner		1	03:06,506			
		CT-1	2	03:08,243	00:01,74	00:02,09	209
144			3	03:06,720			
			4	03:06,369			
				,			
	Peter Jaitner		1	02:38,434		00:02,76	276
		CT-1	2	02:40,321	∩∩·∩1 <u>90</u>		
136			3	02:40,321			
				•			
			4	02:39,287	00.00,85		
178	Martin Schiedauf	CT-1	4	02.46.046			452
			1	02:46,846	00 01	00:04,52	
			2	02:48,823			
			3	02:47,573		•	
			4	02:48,662	00:01,82		

1 02:31,100

247	Fred Huemer	CT-1	2	02:27,900	00:03,20	İ	613
			3	02:30,292	00:00,81	00:06,13	
			4	02:30,232	00:00,81		
			4	02.20,301	00.02,12		
			1	02:40,753			
38	Martin Tischler	CT-1	2	02:44,128	00:03,38	00:06,27	627
			3	02:44,128			
			4	02:42,333	00:01,78		
<u> </u>		<u> </u>		02.41,003	00.01,12		
	Michael Pirbaumer		1	02:48,187			1000
			2	02:53,369	00:05,18		
122		CT-1	3	02:52,253		00:11,25	
			4	02:50,186		1	
Ll		I.		02.00,200	00.02,00		
	Günter Nebel		1	02:34,965			1000
			2	02:31,063	00:03,90		
69		CT-1	3	02:34,379		00:13,13	
			4	02:43,609	00:08,64		
		II.	l	10-110/000		Į.	
	Philipp Hauer		1	02:53,511		00:13,31	1000
00		CT-1	2	02:51,275	00:02,24		
99			3	02:53,392	00:00,12		
			4	03:04,465	00:10,95		
	Stephan Führer	CT-1	1	02:42,282		00:19,35	1000
30			2	02:37,622	00:04,66		
30			3	02:35,412	00:06,87		
			4	02:34,461	00:07,82		
		-					
	Gerhard Kaiser	CT-1	1	02:52,756		- 00:22,98	1000
77			2	02:49,242	00:03,51		
77			3	02:43,408	00:09,35		
			4	02:42,641	00:10,11		
	,						
	Szabolcs Kovacs	CT-1	1	00:00,000		00:00,00	
40			2	00:00,000	00:00,00		
			3	00:00,000	00:00,00		
				00.00,000	00.00,00		



17Ω

Martin Schiedauf



WERTUNG 3 PANNONIARING No. Name Class Lap Lap time Diff Diff sum **Points** 03:08,659 1 2 03:08,732 00:00,07 2 Herbert Margreiter Konnie Aistleitner 00:00,78 78 CT-2 3 03:08,373 00:00,29 03:08,235 4 00:00,42 03:07,585 1 2 03:09,063 00:01,48 17 Mihal Pavlik/Monika Di Leonardo CT-2 00:02,54 254 3 03:07,239 00:00,35 4 03:08,296 00:00,71 03:34,449 1 2 03:35,843 00:01,39 118 Friedrich Jauch/Gregor Neulinger CT-2 00:02,87 437* 3 03:33,520 00:00,93 4 03:34,997 00:00,55 1 03:09,507 03:08,854 00:00,65 2 34 CT-2 00:02,42 242 Werner Riedler/Stefan Riedler 3 03:11,271 00:01,76 4 03:09,507 00:00,00 02:52,260 1 02:52,921 2 00:00,66 4 CT-2 00:03.50 350 Friedrich Rauter/Monika Rauter 3 02:50,728 00:01,53 4 02:53,567 00:01,31 1 03:17,147 03:20,972 2 00:03,83 168 Reinhold Huber/Egon Mlinerit CT-2 00:05,44 544 3 03:17,282 00:00,13 4 03:18,626 00:01,48 1 03:14,234 2 03:14,062 00:00,17 51 CT-1 00:01,08 258* Nikolaus Horvath 3 03:14,909 00:00,68 4 03:14,465 00:00,23 1 03:07,261 2 03:06,522 00:00,74 144 CT-1 00:01,38 138 **Brigitte Jaitner** 00:00,17 3 03:07,429 4 03:07,739 00:00,48 1 03:04,287 2 03:07,659 00:03,37 136 CT-1 00:08,10 810 Peter Jaitner 3 03:03,037 00:01,25 4 03:07,769 00:03,48 1 03:14,373 03:17,849 00:03,48 2 122 Michael Pirbaumer CT-1 00:08,37 837 3 03:13,069 00:01,30 4 03:10,783 00:03,59 1 03:19,138

2

∩T_1

03:19,724 00:00,59

ก∩∙กว ๘ว

1/0	iviai tiit Stilletiaut	C1-1		100 47 074	00 04 77	00.02,02	۷۷۷
			3	03:17,371	00:01,77		
			4	03:19,409	00:00,27		
	Fred Huemer		1	02:55,480			1
247			2	02:54,595	00:00,88	00:06,64	664
		CT-1	3	02:51,865	00:03,62		
			4	02:53,337	00:02,14		
				02.33,337	00.02,11		
	Philipp Hauer		1	03:15,667		00:11,11	1000
99		CT 1	2	03:11,047	00:04,62		
		CT-1	3	03:09,950	00:05,72		
			4	03:16,439	00:00,77		
		•		•			
			1	03:16,718		00:16,04	1000
20	Martin Tischlar	CT 1	2	03:18,013	00:01,29		
38	Martin Tischler	CT-1	3	03:13,893	00:02,83		
			4	03:04,798	00:11,92		
			1	03:17,949			1000
69	Günter Nebel	CT 1	2	03:54,113	00:36,16	00:45,71	
		CT-1	3	03:17,065	00:00,88		1000
			4	03:09,283	00:08,67		
	Stephan Führer		1	03:05,160		00:12,55	
30		CT-1	2	03:04,600	00:00,56		1000
30		C1-1	3	03:07,408	00:02,25		
			4	03:14,900	00:09,74		
	Szabolcs Kovacs		1	00:00,000		00:00,00	
40		CT-1	2	00:00,000	00:00,00		
		C1-1	3	00:00,000	00:00,00		
			4	00:00,000	00:00,00		
			_				
90	Werner Frank/Martina Schärf		1	03:34,449		00:22,87	
		CT-2	2	03:55,843			279
			3	03:33,520			
			4	03:34,997	00:00,55		
			1				
184	Gerhard Braunegger		1	03:56,163		00:02,67	
		CT-1	2	03:56,455	00:00,29		267
			3	03:58,035	00:01,87		
			4	03:55,656	00:00,51		